



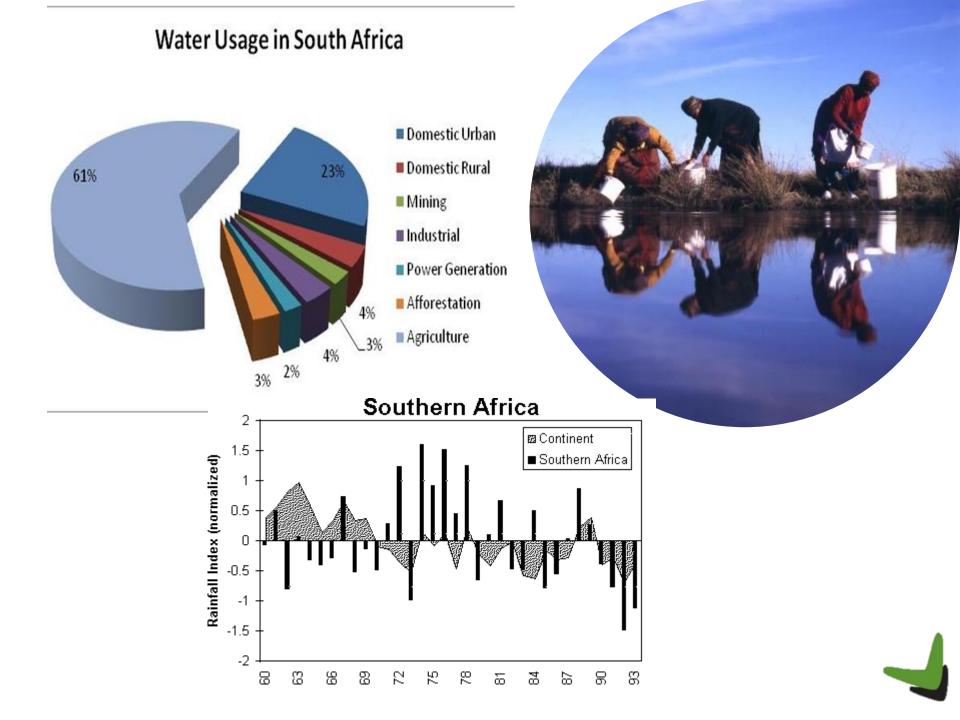


Water Pricing in South Africa – incorporating social and environmental elements
Sacramento Water Pricing Workshop, February 2016
Barbara Schreiner

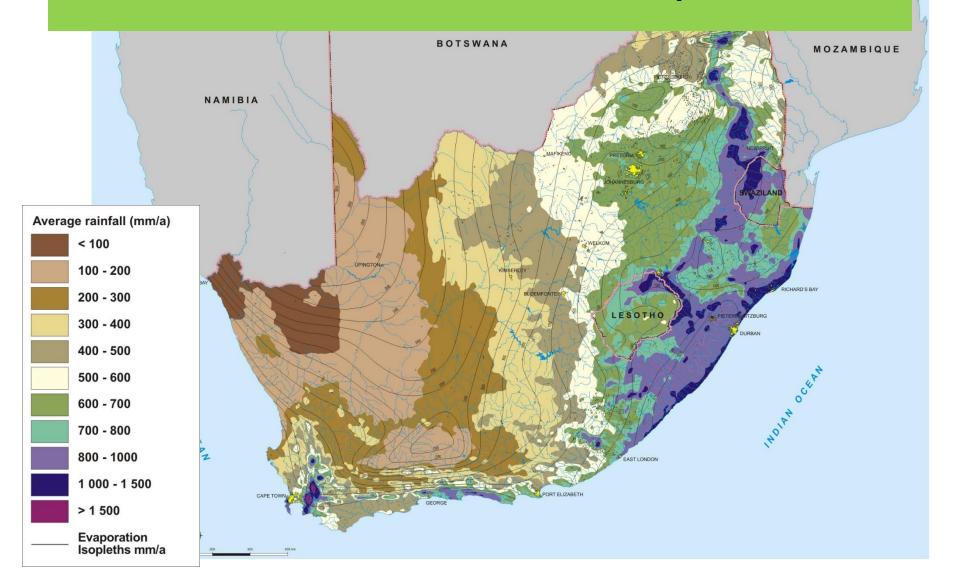
Background

- Middle income country
- Extremely high Gini co-efficient
- 12 million go to bed hungry
- Water scarce country
 - +-1100 m3 per person per annum
 - Well developed WR infrastructure
 - WS infrastructure aging, poorly managed
- Water quality challenges
 - Mining
 - Industry
 - Sewage
 - Agriculture

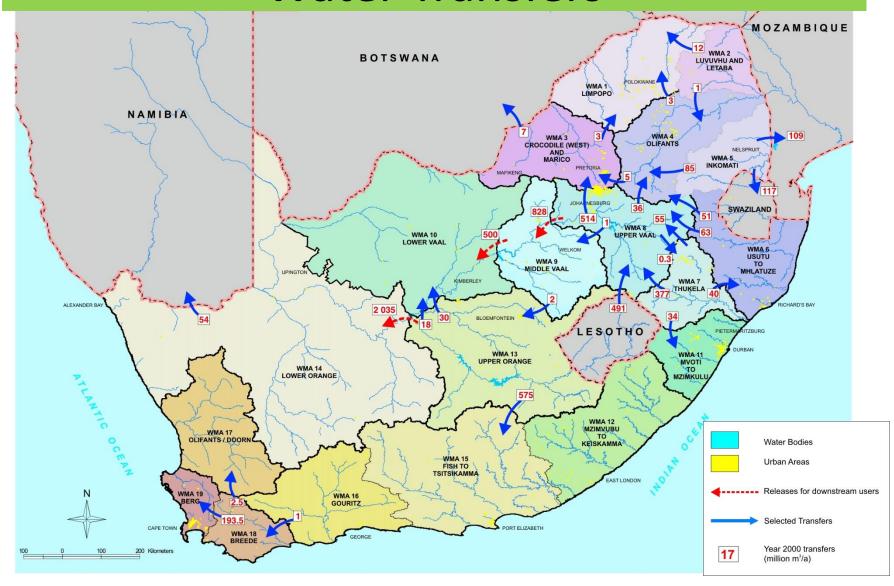




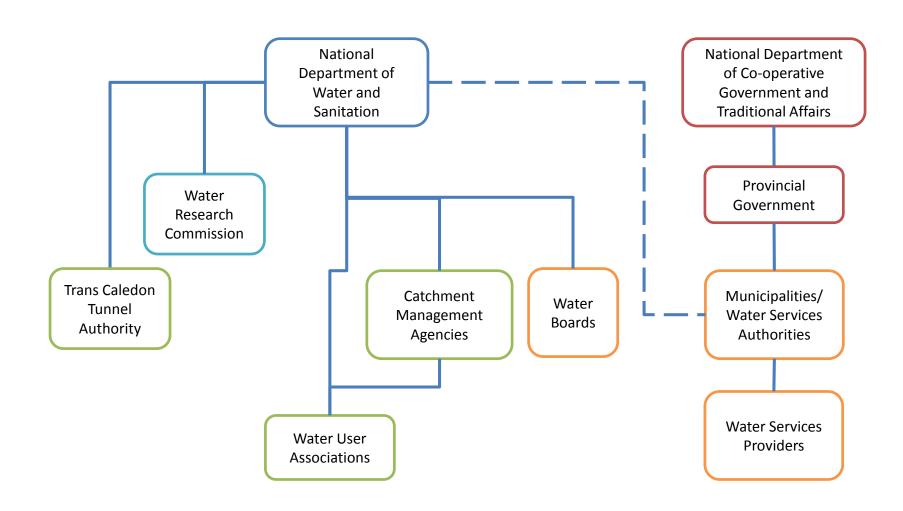
National Rainfall and Evaporation



Water Management Areas and Main Water Transfers



Institutional arrangements



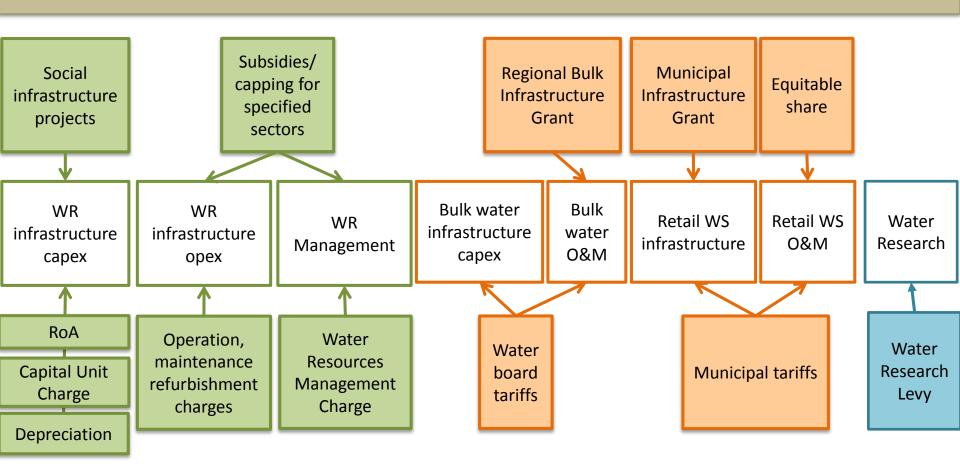
Policy and Legislation

- Major water policy and law reform after 1994
 - White Paper on a National Water Policy for South Africa (1997)
 - Strategic Framework on Water Services (2002)
 - National Water Act (1998)
 - Water Services Act (1997)
 - Revision of legislation currently underway

Social and Environmental Policy Objectives

- Bill of Rights: access to sufficient water for basic human needs – the right to water
- National Policy: Water is a social and economic good
- National Water Act: priority given to water for basic human rights and ecological functioning;
- Redress of racial and gender inequality: reallocation of water and supporting socio-economic development of historically disadvantaged groups

Funding from fiscus



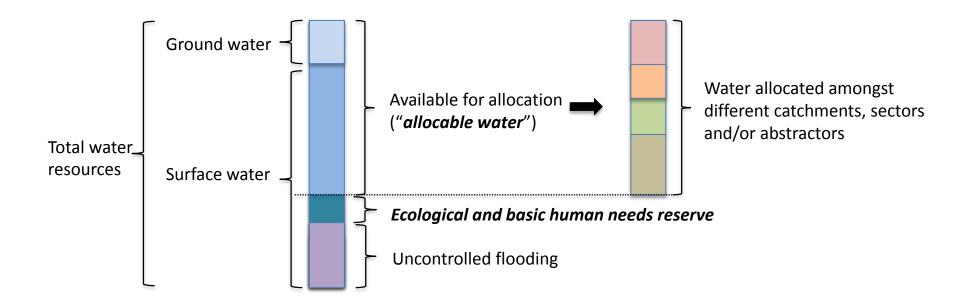
Charges and tariffs

National Water Act: Pricing Strategy

Water Services Act

Ecological Protection: Administrative Processes

- Determination of ecological reserve
 - Must be taken into account in water use authorisation
- Classification of (significant) water resource
- Determination of resource quality objectives



Ecological Protection: Pricing Implications

- All significant raw water users pay a water resources management charge (WRMC) which includes costs of:
 - Determination of and management to achieve reserve
 - Determination of and management to achieve management class and resource quality objectives
 - Management of water weeds and invasive alien species
- WRMC varies per water management area (9)
 - Based on actual management costs
 - Consulted with users

Social Protection and Redress: Administrative Processes

- Provision of basic human needs supply
 - Infrastructure, management
- Water allocation reform

Compulsory licensing



Social protection and transformation: pricing issues

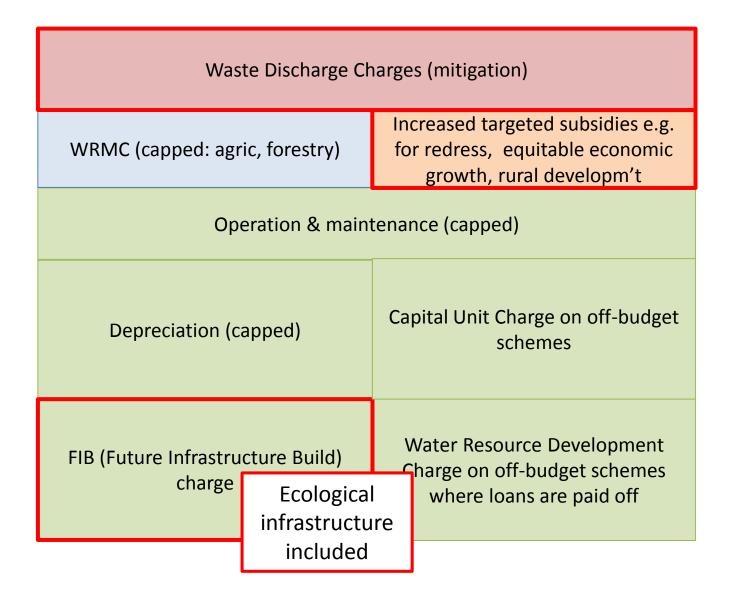
- Free basic water
 - 6 kl per household per month free of charge
 - Different approaches to implementation
 - Indigent register
 - All domestic users
 - Capex from own sources or municipal infrastructure grant
 - Opex funded from cross-subsidisation or equitable share of national fiscus
 - Challenges
 - Phiri courtcase
 - Durban approach

Social protection and transformation: pricing issues

- Funding WR infrastructure
 - Social portion paid from fiscus
 - Commercial portion funded off-budget
- Subsidy for resource poor farmers
 - 0% to 100% over 5 years
- Water Allocation Reform
 - Removal of water trading
 - Use it or lose it



Draft new raw water pricing



Waste Discharge Mitigation Charge

- Instrument for recovering costs of mitigation of discharge impacts
- Mitigate pollution and impacts in the resource through measures
- Cost recovery basis against a specific measure (under the pricing strategy)
- Applied in catchments where measures are practical and efficient
- Considers load from all sources

Waster Discharge Incentive Charge

- Designed to achieve resource water quality objectives (RWQO)
 - cumulative load reduction required
- Instrument to affect discharge behavior
 - focused intervention through disbursement
- Reduce pollution load at source
- Charge based on monitored load
 - Charge (R) = charge rate $(R/tonne) \times load$ (tonnes)
- Polluter pays levy basis (requires Money Bill)
- Applied in catchments in which RWQO are exceeded or threatened

Water Research Levy

- Levy paid by all raw water users
- Paid to Water Research Commission
 - Statutory body
 - Commissions research including on social and environmental issues



Challenges

- Implementation of FBW
 - Inaccurate indigent lists
 - Lack of infrastructure for rural poor and informal settlements
 - Understanding of free basic water vs free water
- Poor revenue collection by DWS
 - 43% in 2013/4
 - Inaccurate records of water users
 - Poor billing and revenue collection systems
 - Little incentive to improve

Thank you









Municipal Tariffs

- Bills of Rights guarantees human right to water
- Regulated under S10 of Water Services Act
- Tariffs must take into account need to
 - Recover cost of
 - water purchases; overheads, operations and maintenance
 - capital not financed through grant, subsidy or donation;
 - Provide for
 - replacement, refurbishment and extension of water services works; and
 - Ensure that all households have access to basic water supply and basic sanitation.

Municipal tariffs

- Must be rising block tariffs, minimum of three blocks
 - First block provides for free basic water for indigent households – basic human right
 - 6 kl per household per month
 - Different approaches to implementation
 - Indigent register
 - All domestic users
 - Durban example
 - Number of households per yard
 - Top block to discourage excessive water use

Water Board Tariffs (bulk water)

- Prices set by water boards themselves
 - subject to comments from National Treasury, tabling in Parliament,
 and Ministerial approval.
- Set inconsistently by different WBs
- Charges generally cost-plus
 - No formal economic regulation of prices
 - No guidelines for allowed costs, rate of return etc.
- Increases should be consistent with government inflation targets.
 - larger increases must be justified in terms of contribution to key objectives (social equity, financial sustainability, water demand management, direct costs of augmentation) as well as the impact of changes on demand projections.

Raw water pricing

- Governed under National Water Act
 - Pricing strategy reviewed every five years
- for funding
 - water resource management,
 - water resource development and use of waterworks and
 - achieving the equitable and efficient allocation of water.

Raw water pricing

- The pricing strategy may differentiate on an equitable basis between -
- different types of geographic areas;
- different categories of water use; and
- different water users;

May provide for a differential rate for waste discharges

Water Resource Management Charge (Capped for agric/forestry

Targeted subsidies for resource poor farmers

Operation & maintenance (capped)

Depreciation (capped)

Capital Unit Charge on offbudget schemes

RoA 4% of replacement asset value; not charged to irrigation sector;

Water Resource Management Charge (Capped for agric/forestry

Targeted subsidies for resource poor farmers

Operation & maintenance (capped)

Depreciation (capped)

Capital Unit Charge on offbudget schemes

RoA 4% of replacement asset value; not charged to irrigation sector;

Water Resource Management Charge (Capped for agric/forestry

Targeted subsidies for resource poor farmers

Operation & maintenance (capped)

Depreciation (capped)

Capital Unit Charge on off-budget schemes

RoA 4% of replacement asset value; not charged to irrigation sector;

Water Resource Management Charge (Capped for agric/forestry

Targeted subsidies for resource s

Operation & maintenance (capped)

Depreciation (capped)

Capital Unit Charge on offbudget schemes

RoA 4% of replacement asset value; not charged to irrigation sector;

Water Resource Management Charge (Capped for agric/forestry

Targeted subsidies for resource poor farmers

Operation & maintenance (capped)

Depreciation (capped)

Capital Unit Charge on offbudget schemes

RoA

4% of replacement asset value;
not charged to irrigation sector;

Water Resource Management Charge (Capped for agric/forestry

Targeted subsidies for resource poor farmers

Operation & maintenance (capped)

Depreciation (capped)

Capital Unit Charge on offbudget schemes

RoA 4% of replacement asset value; not charged to irrigation sector;

Water Resource Management Charge (Capped for agric/forestry

Charge (Sa)	Trading Account		
Function / Activities	Abstraction activities	Waste discharge activities	
1. Catchment	Resource studies, investigations and integrated	strategy development	
management strategy, water resources planning	Allocation plans	Water quality management plan	
2. Resource directed measures	Implement programmes to monitor Resource Implement source-directed controls to achieve Report on the water balance per catchment (i. after consideration of ecological requirements)	resource quality objectives e. water available for allocation	
3. Water use authorization	Registration of water use Abstraction & stream flow reduction activities authorization	Waste discharge activities authorization	
4. Control and enforcement of water use	Control Monitoring and enforcement of Water Abstraction & stream flow reduction activities control Dam safety control (private dams)	· Waste discharge control	
5. Disaster management	Planning and management of disaster (Administration)	Pollution incident planning and response (management)	
6. Water resources management programmes	Integrated water resources management progr	rammes	

Function / Activities	Trading Account			
Function / Activities	Abstraction activities	Waste discharge activities		
	Stakeholder participation, empowerment, institutional development &			
7. Water related	coordination of activities Establishment and regulation of water management institutions (e.g. WUA			
institutional				
development	Stakeholder consultations			
	Capacity and Empowerment of stakeholders			
8. Water weed control	Aquatic Weeds Control			
9. Terrestrial Invasive Alien Plant (AIP)	Planning and Control of invasive alien plants with acknowledged negative impacts on water resources; e.g. riparian zones, mountain catchment areas, wetlands and in areas where there could be an impact on aquifers.			
	Groundwater and Surface water Monitorings			
10. Geo-hydrology and	Compiling of maps and yield information			
hydrology	Extending and maintaining the hydrological database & compilation of			
	information			
11. Administration & Overheads	Admin & overheads for regional office or CMA			